

Applications

- Evaluation of the noise exposure of workers at workplace simultaneously to the verification of PPE (Personal Protective Equipment)
- Room acoustics: NC and NR evaluation, measurement of the reverberation time
- Evaluation of noise from machinery
- Sound insulation inspections

User friendly

- Measures all parameters simultaneously with A, C and Z frequency weightings
- One single range 30-137 dBA; up to 140 dB peak
- Backlit graphic screen and soft touch keyboard for easy use

Features

- Class 2 integrating sound level meter meeting IEC 61672, IEC 60651:01 class 2, IEC 60804:00 type 2, ANSI S1.4:83 (A1 :85), ANSI S1.43:97 standards
- Real time octave band spectrum analyser* 31.5 Hz-16 kHz. ANSI S1.11:86
- Real time room noise evaluator by NC and NR curves
- Reverberation time measurement in real time for octave bands (Optional)
- Measurement results can be stored in the memory
- Includes software and cable for real time retrieval of all the measured and recorded data and their transmission to a PC
- Real time data transmission through wireless communication system Bluetooth[®]
- Detachable microphone for use of the extension cable (CNR-ITV)
- Stores in memory the time and date of the last time the sensitivity was modified

*ATTENTION: The Spectrum Analyser mode in octave bands is optional. Reference number SC160sb does not have this option. If you wish to incorporate it you should acquire module FB160. Reference number SC160cf does incorporate the analyser mode in octave bands.

SC160

Integrating Sound Level Meter Real time frequency Analyser* in Octave Band

The **SC160** is a user-friendly, low cost, class 2 integrating sound level meter and real time octave band spectrum analyser* that allows you to make sound measurements quickly, conveniently and easily. It has a single range, so there is no need to make any range adjustments.

The **SC160** simultaneously measures all the functions for each function mode (sound level meter or spectrum analyser*) with A, C, and Z frequency weightings. The **SC160**'s graphic screen provides graphical and numerical representation of the functions measured.

The data measured and recorded by the SC160 can be transferred to a personal computer so that they are available in electronic format. The AC output allows you to

obtain the signal from the preamplifier and make a calibrated recording on D.A.T.

The microphone is detachable. It can therefore be uncoupled and moved away from the **SC160** by means of an extension cable (CNR-ITV).

The SC160 can be used as either a sound level meter or a spectrum analyser* and room noise evaluator by NC and NR curves.

The sound level meter mode is ideal for measuring overall sound pressure levels. The SC160 simultaneously measures all functions with all frequency weightings and calculates statistical data as maximum and minimum values and percentiles.

The spectrum analyser* mode allows you simultaneously and in real time to measure the sound levels and peak levels for octave bands from 31,5 Hz to 16 kHz and the overall sound pressure levels and peak levels A, C and Z with frequency weightings.

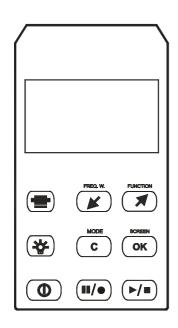
Within the analyser* mode there is a special screen to evaluate room noise, especially designed for HVAC system installers, engineers, and consultants, that allows you to asses noise in real time using the NC and NR curves criterion.

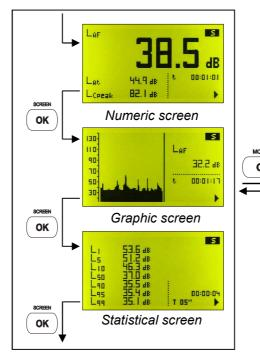


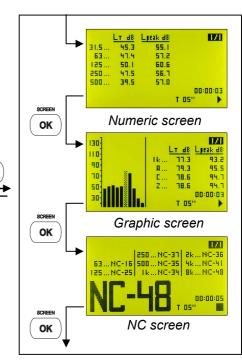


SC160

Diagram of the screens structure Available functions







Sound level meter mode

Analyser* mode 1/1

Sound level meter mode

L_{AF}	L_CF	L_{ZF}
L_{AFmax}	L_{CFmax}	L_{ZFmax}
L_{AFmin}	L_{CFmin}	L_{ZFmin}
L_{AS}	Lcs	L_{ZS}
L_{ASmax}	L_{CSmax}	L_{ZSmax}
L_{ASmin}	L_{CSmin}	L_{ZSmin}
L_Al	L_{CI}	L_{ZI}
L_{Almax}	L_{Clmax}	L_{ZImax}
L_{Almin}	L_{Clmin}	L_{ZImin}
L_{AT}	L_CT	L_{ZT}
L_{ATmax}	L_{CTmax}	L_{ZTmax}
L_{ATmin}	L_{CTmin}	L_{ZTmin}
L_{At}	L_{Ct}	L_{Zt}
L_{AE}	L_CE	L_ZE
L_{Apeak}	L_{Cpeak}	L_{Zpeak}
	t, T	
$L_{1},L_{5},L_{10},$	$L_{50},\ L_{90},$	L ₉₅ , L ₉₉

Analyser* mode 1/1

L_{AT}	L _{CT}	L _{ZT}
$L_{AT_{f}}$	$L_{CT_{f}}$	$L_{ZT_{f}}$
L_{Apeak}	L_{Cpeak}	L_{Zpeak}
L_{Apeak_f}	L_{Cpeak_f}	L_{Zpeak_f}
	NC, NC_f	
	NR, NR_f	
	where f: [31,5	16 kHz]

Nom	Description of sound level meter mode functions
L _{XF}	Sound pressure level with fast time weighting (Fast)
L _{xs}	Sound pressure level with slow time weighting (Slow)
L _{XI}	Sound pressure level with impulse time weighting (Impulse)
L _{XT}	Equivalent continuous sound pressure level with T integration time
L _{Xt}	Equivalent continuous sound pressure level of the entire measurement
L _{XE}	Sound exposure level S.E.L.
L _{Xpeak}	Peak sound pressure level
t	Measurement time
Т	Integration time
L _{n [n=1, 5, 10, 50, 90, 95, 99]}	Percentiles, with A frequency weighting

Nom	Description of analyser* mode 1/1 functions
L _{XT}	Equivalent continuous sound pressure level with T integration time
L _{XT_f}	Equivalent continuous sound pressure level with T integration time for the f octave band selected. (See graphic below)
L _{Xpeak}	Peak Sound pressure level
L _{Xpeak_f}	Peak Sound pressure level for the f octave band selected. (See graphic below)
NC	NC curve not exceeded by the measured spectrum
NR	NR curve not exceeded by the measured spectrum
NC_f	NC curve not exceeded by the measured spectrum in the f band. (See graphic below)
NR_f	NR curve not exceeded by the measured spectrum in the f band. (See graphic below)

X: Frequency weighting A, C and Z

31,5	63	125	250	500	1k	2k	4k	8k	16k





Extension cable for microphone, CNR-ITV



Audio cable for the sound level meter, CN-DAT



Mains feeder A-200 and battery converter

Standard accessories

FNS-020	Case
PVM-05	Windscreen
STF030	Program for PC
CN-201	Cable for connection to a PC
	9 volts battery

Optional accessories

CB006	Class 1 acoustic calibrator
CB004	Class 2 acoustic calibrator
CNR-ITV	Microphone extension cable
CN-USB	Serial-USB converter cable
CN-DAT	AC output audio cable
TR-40	Tripod (height 1.1 m)
TR050	Tripod (height 1.55 m)
TR002	Tripod support for cable CNR-ITV
A-200	Mains feeder 230 V 50 Hz to 9 V
A-100	Battery converter 12 V to 9 V
ML-50	Transport briefcase (49 x 36 x 14 cm)
ML-10	Transport briefcase (39 x 32 x 12 cm)
ML060	Special outdoors transport briefcase (51x38x15 cm)
IM003	Printer 40 columns serial
RT-030	Reverberation time module
TK1000	Outdoor kit

acoustic instruments

SC160

Storage capacity

Sound Level Meter mode

Kind of recording All each second 1 hour 30 minutes F1, F2 and F3 each second⁽¹⁾ 36 hour minutes F1 each second⁽¹⁾ 50 minutes hour L_T and partial percentiles every T T=1s12 hours T= 1 min 1 month T= 1 hour 5 years

Spectrum Analyser* mode in 1/1 octave band

Kind of recording

L_T + L_{peak} of each octave band

L_T + L_{peak} global with A, C and Z frequency weighting

Each T

(1) F1, F2 and F3 are the acoustic functions selected by the user on the preferential screen. They may be any of the 54 different functions the SC160 measures in sound level meter mode.

The **SC160** can store in its internal memory the values of the functions measured. When the unit is switched off, the data is saved and may be retrieved and displayed directly from the **SC160** or transferred to a PC. The memory may be erased directly from the **SC160**.

In the memory of the **SC160** may be stored the final results of a measurement or continuous recordings of functions with programmable register time.



Technical specifications

Standards and specifications

Complies with the following standards.

- EN 61672 class 2, EN 60651:94 (A1:94) (A2:01) class 2, EN 60804:00 type 2, EN 61260:95 (A1:01) class 2
- IEC 61672 class 2, IEC 60651:01 class 2, IEC 60804:00 type 2, IEC 61260:95 (A1:01) class 2
- ANSI S1.4:83 (A1:01) type 2, ANSI S1.43:97 (A2:02) type 2, ANSI S1.11:04
- CE Mark complies with 73/23/CEE and CEM 89/336/CEE low-tension regulations, the latter amended by 93/68/CEE.

Measurement range

 L_F, L_S, L_I, L_T and L_t Indicator limits: 	0	0 – 137 dB		
Primary range	Α	С	Z	
Upper limit	113	113	113	
Lower limit	36	36	40	
Measurement range:				
Upper limit:	137	137	137	
Crest factor 3:	130	130	130	
Crest factor 5:	126	126	126	
Crest factor10:	120	120	120	
Lower limit:	19	21	32	
• L _{peak}				
Indicator limits:	0	- 140	dB	

Peak detector Lpeak

Electrical noise:

Onset time constant	< 15	μS
Noise		

A C Z

25,3 29,0 35,0

Maximum	12	12,1	23,1
Typical	9,1	11,4	18,5
 Total noise (electrical + thermic of the microphone): 			
Maximum	27,1	31,0	39,0

Frequency weighting

Typical

Complies with the EN 61672, EN 60651 and EN 60804 type 2 standard Weightings A, C and Z

AC output

Frequency weighting: linear

Sensitivity to 137 dB and 1 kHz (Gain = 0dB): 3,8 Vrms (max)

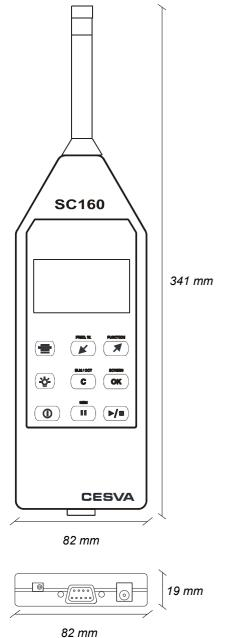
Upper limit: 7 Vpeak ; Output impedance: 100 Ω

Gain: 0 and 40 ± 0,2 dB



SC160

Technical specifications



Microphone

• Model CESVA P-05: $\frac{1}{2}$ " Condenser microphone with preamplifier. Equivalent impedance: 3000 Ω . Nominal sensitivity: 16,0 mV/Pa in reference conditions.

Time weighting

L_F, L_S, L_I according class 2 tolerances

Parameters

See table | Resolution: 0,1dB

Octave filters

Class 2 according to EN 61260:95/ A1:01. Nominal octave bands central frequency: 31,5, 63, 125, 250, 500, 1000, 2000, 4000, 8000, 16000 Hz

Influence of humidity

Operation range: 25 to 90 %

Maximum error at 25%<R.H.<90% at 40 °C and 1 kHz:

0,5 dB

Storage without batteries: < 93 %

Effects of magnetic fields

In an 80 A/m magnetic field (1 oersted) at 50 Hz, a reading of less than 25dB(A) is given

Influence of temperature

Operation range: -10 to +50 °CMaximum error (-10 to +50 °C): 0,5 dBStorage without batteries: -20 to +60 °C

Effects of vibrations

For frequencies between 20 and 1000 Hz and 1 m/s²: < 75 dB(A)

Battery

9 V Battery type 6LF22.

Battery life with continuous use:

Sound Level Meter mode:Spectrum Analyser* mode:8 hours6 hours

Mains feeder: A-200

Dimensions and weight

Dimensions: 294 x 82 x 19 mm

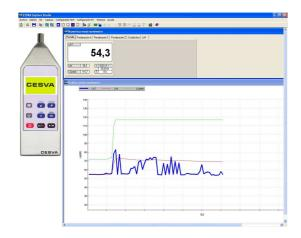
Weight:

With battery: 508 gWithout battery: 466 g

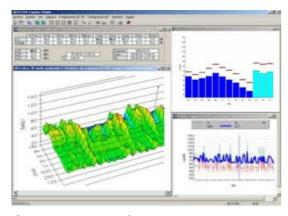




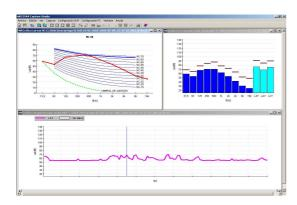
Cesva Capture Studio Software



Real time data acquisition



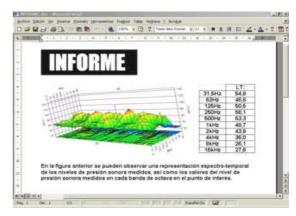
Graphical display of data



Room noise evaluation (NC curves)

The SC160 is supplied with the software application **CAP- TURE Studio** that allows you to:

- Configure the SC160
- Retrieve data from the SC160 in real time.
- Download registers from the SC160 memory to a PC.
- Erase the SC160 memory.
- Display graphically and numerically the data files and convert them into different formats (.txt, .xls, .mdb)
- System of encrypted file. The files are saved in their own
 *.ccf format and cannot be changed which guarantees their total integrity and legality.



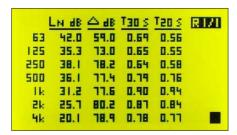
Data exportation to other applications

CAPTURE Studio provides you with a convenient, use-friendly environment for obtaining, in digital format, data acquired by the SC160, it runs in PC with Windows 9x/Me/2000/NT/XP/VISTA/7.

The characteristics, technical specifications and accessories may vary without prior notice

Reverberation time module

Reverberation time mode in 1/1 octave bands



Calculation and measurement standards

- ISO 3382-1:2009 Measurements of the reverberation time in performance spaces.
- ISO 3382-2:2009 Measurements of the reverberation time in ordinary
- ISO 354:1985: Measurement of the coefficient absorption in a reverberation room.
- 140:1998: Measurement of ISO sound insulation in buildings and of building elements.

Procedure for the RT measurement

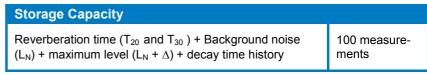
- 1. Switch the SC160 to RT mode
- 2. Press ►/■ to start the measurement process
- 3. Validate the background noise by pressing (oK)
- 4. Progressively increase the sound pressure level by starting the sound source
- 5. When the source emits the necessary sound pressure level and the acoustic field reaches the stationary state, press
 - ok to validate this level
- 6. Stop the noise emission
- 7. A few seconds after the noise emission stops the RT values will appear on the screen of the SC160.

The module of reverberation time measurement of the SC160 Sound Level Meter allows:

- The simultaneous measurement of T₂₀ and T₃₀ reverberation times by the interrupted noise method for the octave bands of 63, 125, 250, 500, 1000, 2000, and 4000 Hz.
 - T₃₀ Is the time, expressed in seconds, that it is required for the sound pressure level to decrease by 60 dB. The T₃₀ is the result of multiplying by 2 the time that it takes for the level to decrease by 30dB.
 - T₂₀ Is the time, expressed in seconds, that it is required for the sound pressure level to decrease by 60 dB. The T₂₀ is the result of multiplying by 3 the time that it takes for the level to decrease by 20dB.
- Measurement range (depends on the frequency band):

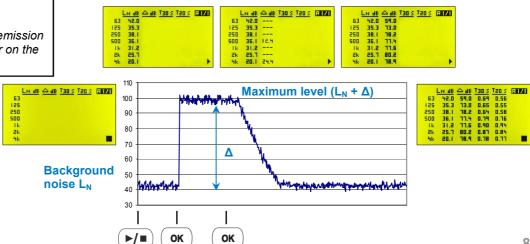
TR minimum: 0.2 sTR maximum: 10,0 s

- The automatic detection of the decay curve and its slope estimation through a least square approximation.
- Decay curves calculated from the averaging time between 10 ms and 40 ms depending on the frequency band.
- The possibility of storing the results in memory: Values of T_{20} , T_{30} and decay curves, for all octave bands.



The reverberation time module for the SC160 is optional and may be purchased when buying the SC160 or later. All SC160 purchased before this date may be upgraded with this module.

Below a graphic is shown with the steps that must be followed to make a reverberation time measurement.



LN 48 448 T303 T203 RIVI 42.0 35.3 38.1 36.1 31.2

acoustic instruments

SC160

Dosimeter module for the assessment of noise in the workplace


Dosimeter module for the assessment of noise at workplace



Numeric screen



Graphic screen



1/1 Spectrum analyser* screen



Numeric screen (projected parameters)

The dosimeter module of the **SC160** for the assessment of noise in the workplace adds a new measurement mode that is ideal for the application of Directive 2003/10/CE, which adapts the regulation on protection of the health and safety of workers from the risks of exposure to noise, to technical progress. In the member states, the corresponding transposition to national law applies.

This dosimeter module allows you to simultaneously measure all parameters needed to assess the levels of noise to which workers are exposed when wearing hearing protectors, or not, (SNR, HML, Octaves).

The SC160 measures, simultaneously, the equivalent level with A and C frequency weighting [L_{At} , L_{Ct}], daily noise exposure level [$L_{EX,8h}$] (ISO 1999), noise exposure in Pa²h [E] and noise dose [DOSE] with reference to a programmable criterion level [L_{C}], and, of course, also the Peak Level with C frequency weighting [L_{Cpeak}] (ISO 1999).

Moreover, the SC160 allows you to carry out the measurement during a time shorter than the exposure time, because it shows on the screen all parameters projected to the expected exposure time (programmable projection time [t_p]).

To evaluate the exposure to noise, taking into account the attenuation of the individual hearing protectors worn by the worker, the ${\bf SC160}$, besides measuring the equivalent level with A and C frequency weightings [L_{At} , L_{Ct}] (SNR and HML method), simultaneously carries out a real time frequency analysis with A frequency weighting and by octave bands from 63 Hz to 8 kHz (Octave method).

The large memory of the **SC160** allows you to store the time history of the parameters measured, and afterwards recalculate them for any desired time interval.

The SC160 helps you to asses and measure the exposure to noise and also brings you all the data needed to inform and train workers with regard to the significance and potential risks of the results of the assessment and measurement.

Moreover, It helps you to design and run a reduction programme and to choose the most suitable hearing protectors.

The dosimeter module for the assessment of noise in the workplace is not included with the SC160. It is an optional module and it can be acquired when buying the SC160 or later.